

D12045

GENERAL

Series: Flat Q	
Division: Design	
Mounting Type: Surface	
Mounting Location: Ceiling	

Mounting Location: Ceiting
PHYSICAL
Length (mm): 152
Length (in): 6
Width (mm): 152
Width (in): 6
Height (mm): 76
Height (in): 3
Extension (mm): 76
Extension (in): 3
Weight (kg): 2.26
Weight (lbs): 5
Diffuser: Opal White Satin Acrylic
Fixture Finish: WHI
Fixture Material: Metal
FI FCTDICAL

ELECTRICAL
Number of Lamps: 1
Lamp Type: LED Retrofit / CFL
Bulb Included: Bulb Not Included
Total Output Wattage (W): 10 / 13
Max. Wattage Per Lamp (W): 10 / 13
Lamp Base: GX23-2
Dimming: Non-Dimmable
Driver Included: Yes
Driver Location: Integrated
Driver Type: Ballast - Universal
Input Voltage (V): 120 - 277

LED

OPTICAL

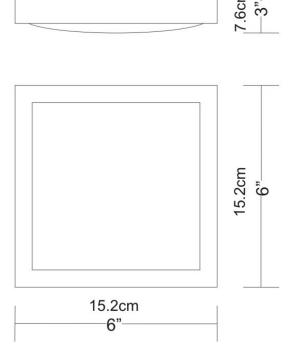
RATINGS AND CERTIFICATIONS

Certified By: CSA Certified to UL and CSA Standards

IP rating: IP20

PROJECT	
YPE	
IOTES	
QUANTITY	
ATE	









D12049

GENERAL

Series: Flat Q	
Division: Design	
Mounting Type: Surface	
Mounting Location: Ceiling	

Mounting Location: Ceiling
PHYSICAL
Length (mm): 300
Length (in): $11\frac{3}{4}$
Width (mm): 300
Width (in): 11 ³ / ₄
Height (mm): 80
Height (in): $3\frac{1}{8}$
Extension (mm): 80
Extension (in): 3 1/8
Weight (kg): 2.26
Diffuser: Opal White Satin Acrylic
Fixture Material: Metal
ELECTRICAL

ELECTRICAL
Number of Lamps: 2
Lamp Type: LED Retrofit / CFL
Bulb Included: Bulb Not Included
Total Output Wattage (W): 20 / 36
Max. Wattage Per Lamp (W): 10 / 18
Lamp Base: 2G11
Driver Included: Yes
Driver Location: Integrated
Driver Type: Ballast - Universal
Input Voltage (V): 120 - 277

LED

OPTICAL

RATINGS AND CERTIFICATIONS

Certified By: CSA Certified to UL and CSA Standards
IP rating: IP20

PROJECT		
TYPE		
NOTES		
QUANTITY		
DATE		







D12052

GENERAL

Series: Flat Q Division: Design Mounting Type: Surface

Mounting Location: Ceiling **PHYSICAL** Length (mm): 451 Length (in): 17 $\frac{3}{4}$ Width (mm): 451 Width (in): 17 3/4 Height (mm): 89 Height (in): $3\frac{1}{2}$ Extension (mm): 89 Extension (in): 3 1/2 Weight (kg): 3.2 Weight (lbs): 7 Diffuser: Opal White Satin Acrylic Fixture Material: Metal **ELECTRICAL**

Number of Lamps: 3 Lamp Type: LED Retrofit / CFL Bulb Included: Bulb Not Included Total Output Wattage (W): 54 / 108 Max. Wattage Per Lamp (W): 18 / 36 Lamp Base: 2G11 Driver Included: Yes Driver Location: Integrated Driver Type: Ballast - Universal Input Voltage (V): 120 - 277 Lamp Voltage (V): 120


LED

OPTICAL

RATINGS AND CERTIFICATIONS

Certified By: CSA Certified to UL and CSA Standards

IP rating: IP20









D12053

GENERAL

Series: Flat Q	
Division: Design	
Mounting Type: Surface	
Mounting Location: Ceiling	

Mounting Location: Ceiling
PHYSICAL
Shape: Square
Length (mm): 451
Length (in): 17 ³ / ₄
Width (mm): 451
Width (in): 17 ³ / ₄
Height (mm): 89
Height (in): $3\frac{1}{2}$
Extension (mm): 89
Extension (in): 3 ½
Light Distribution: Direct
Weight (kg): 3.2
Weight (lbs): 7
Diffuser: Opal White Satin Acrylic
Fixture Finish: Chrome
Fixture Material: Metal
FI FCTRICAL

ELECTRICAL


Number of Lamps: 3
Lamp Type: LED Retrofit / CFL
Bulb Included: Bulb Not Included
Total Output Wattage (W): 54 / 108
Max. Wattage Per Lamp (W): 18 / 36
Lamp Base: 2G11
Driver Included: Yes
Driver Location: Integrated
Driver Type: Ballast - Universal
Input Voltage (V): 120 - 277

LED

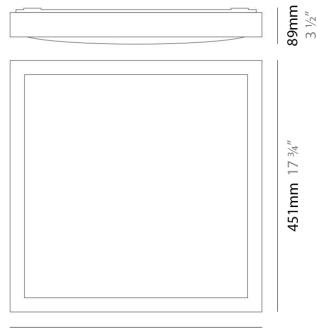
OPTICAL

RATINGS AND CERTIFICATIONSCertified By: CSA Certified to UL and CSA Standards

IP rating: IP20







451mm 17 3/4"





D12055

GENERAL

Series: Flat Q Division: Design Mounting Type: Surface

Mounting Location: Ceiling **PHYSICAL** Shape: Square Length (mm): 600 Length (in): 23 $\frac{5}{8}$ Width (mm): 600 Width (in): 23 1/8 Height (mm): 89 Height (in): 3 1/2 Extension (mm): 89 Extension (in): 3 1/2 Weight (kg): 2.72 Weight (lbs): 6

Diffuser: Opal White Satin Acrylic Fixture Material: Metal **ELECTRICAL** Number of Lamps: 3 Lamp Type: LED Retrofit / CFL Bulb Included: Bulb Not Included Total Output Wattage (W): 66 / 165 Max. Wattage Per Lamp (W): 22 / 55 Lamp Base: 2G11 Driver Included: Yes Driver Type: Ballast - Universal Input Voltage (V): 120 - 277

OPTICAL

RATINGS AND CERTIFICATIONS

Certified By: CSA Certified to UL and CSA Standards IP rating: IP20







LEGEND

l r		T			special LED (upon request) DCD, DCDW tupable
<u></u>	floor-mounted	¥	pivotable	⊛	special LED (upon request) RGB, RGBW, tunable, gold+, meat+, art+, fashion+
7	wall and ceiling: recessed and surface mounted	C	rotating	0	warm dim / natural dimming LED
$\overline{\uparrow}$	ceiling-mounted and wall-mounted	Œ	illuminate tilted	0	rechargeable battery powered
\rightarrow	wall-mounted	I	color of suspension cable	<u></u>	fixture with natural vivid LED (upon request)
Y	omni-directional light distribution	↓ ↓	length of suspension cable	CRI	color rendering index
lack	direct light distribution		reflector degree selection	(K)	color temperature
X	direct/indirect light distribution	s s	super spot	(M)	lumen (luminous flux)
M	indirect light distribution	*	lens	₩	efficacy (lumens per watt)
	asymmetric light distribution	8	lens pack	UGR	Unified Glare Rating (UGR) range from 5-40
	aura light distribution	0	shine ring	*	marine grade (AISI 316 stainless steel)
R	round wall or ceiling cut-out	0	integrated shine ring with diffuser	3	walk on
\Box	square wall or ceiling cut-out		free individual colors 01-29	②	drive on
4	the supplied jig specifies the cutout dimensions	Ċ	individual colors: 00 (free of charge), 01-25 (extra charge)	DSC	Dark Sky Compliance
□ +,+	minimum distance (meters) lamp - object	♦	luminaire part to be colored (F1)	Ġ	Americans with Disabilities Act (less than 4" off the wall located between 27"-84" from floor)
$\hat{\pm}$	recessed depth		luminaire part to be colored (F2)		lamp protected against explosion
1	ceiling thickness in mm		luminaire part to be colored (F3)		blown glass using traditional methods by master glass blower
1	ceiling thickness selection		luminaire part to be colored (F4)		acoustic material
	dimmable DP (phase), DV (0-10V), DD (dali), DS (step-dim)	•	luminaire part to be colored (F5)		protection class I, protection insulation
<u></u>	included or excluded LED driver/transformer/ control gear	•	color of 3-circuit adaptor		protection class II, protection insulation
8	separately switchable	\odot	indirect diffuser	. (1)	ETL Certified to UL and CSA Standards
9	sensor	0	direct diffuser	c (U) us	UL Certified to UL and CSA Standards
	remote control	1	ball-proof (upon request)	(II)	CSA Certified to UL and CSA Standards
9	available upon request	O	accessory	Z	Certified for North American Standards

IP RATING

IP20	protected against ingress of solid bodies greater than 12.5mm (finger)
IP33	protected against ingress of solid bodies greater than 2.5mm protected against sprays of water up to 60 degrees from the vertical (rain)
IP40	protected against ingress of solid bodies greater than 1mm (wire) no protection against the ingress of moisture
IP43	protected against ingress of solid bodies greater than 1mm (wire) protected against sprays of water up to 60 degrees from the vertical (rain)
IP44	protected against ingress of solid bodies greater than 1mm (wire) protected against water splashed from all directions
IP54	protected against limited ingress of dust (wet rooms/covered outdoor areas) protected against water splashed from all directions
IP65	protected against ingress of dust protected against jets of water
IP66	protected against ingress of dust protected against powerful jets of water or heavy seas
IP67	protected against ingress of dust protected against immersion of water between 15cm - 1m for 30 minutes
IP68	protected against ingress of dust protected against immersion of water under pressure for long periods

IK RATING

IK01	protected against 0.14 joules impact (equivalent to 0.25kg mass dropped from 56mm above the surface)
IK02	protected against 0.2 joules impact (equivalent to 0.25kg mass dropped from 80mm above the surface)
IK03	protected against 0.35 joules impact (equivalent to 0.25kg mass dropped from 140mm above the surface)
IK04	protected against 0.5 joules impact (equivalent to 0.25kg mass dropped from 200mm above the surface)
IK05	protected against 0.7 joules impact (equivalent to 0.25kg mass dropped from 280mm above the surface)
IK06	protected against 1 joules impact (equivalent to 0.25kg mass dropped from 400mm above the surface)
IK07	protected against 2 joules impact (equivalent to 0.5kg mass dropped from 400mm above the surface) $$
IKOB	protected against 5 joules impact (equivalent to 1.7kg mass dropped from 300mm above the surface) $$
IK09	protected against 10 joules impact (equivalent to 5.0kg mass dropped from 200mm above the surface)
IK10	protected against 20 joules impact (equivalent to $5.0 kg$ mass dropped from $400 mm$ above the surface)